Sanitary partition wall type SVF30/S ALTUS Cubicle system made of 30 mm chipboard



schä

Trennwandsysteme

e

\bigcirc

BEFORE WE EXPECT TRUST FROM OUR CUSTOMERS, WE PROVIDE EVIDENCE that's us!

ENVIRONMENT & SUSTAINABILITY that's us!

Sustainable management and careful use of resources are a matter of course for us and part of our corporate philosophy. This basic idea is consistently integrated and lived in our work processes. We are proud to be the first certified manufacturer of partition systems and lockers in Germany to operate according to the FSC[™] and PEFC guidelines.

PEFC - registered

We pay attention to a sustainable supply chain in which our products are procured under ecological, economic and socially just aspects.

FSC[™] - certified

As the first certified manufacturer in the area of partition systems and lockers in Germany, we make an active contribution to the protection of our earth with this future-oriented procurement method. We supply almost our entire range from sustainable wood in accordance with the specifications of the FSCTM.



SCC CHARACTER FSC CHARACTER FS

TÜV NORD GS TESTED SAFETY that's es!

Tested and certified by TÜV NORD these products meet the requirements of the Product Safety Act ProdSG § 21 Registration No. 44 329 14148802



MADE IN GERMANY that's us!

Our products are manufactured for you at the company site in Horhausen, Rhineland-Palatinate. This is the only way we can guarantee the high quality standards we set for our products.



PREQUALIFIED that's us!

We are registered in the list of prequalified construction companies with the number 010.049740, proving that we are qualified for the products and services we offer.



INNOVATIVE & DESIGN-ORIENTED

With our design-oriented and innovative products, we convince not only our customers, but also national and international committees.





Privacy guaranteed.

The SVF30/S ALTUS WC partition wall is predestined as an entry into the room-high product range. Manufactured from 30 mm thick melamine-resin chipboard panels with a 0.9 mm thick HPL cladding on both sides, guarantees this system a high stability and has a complete flush fitted front on the outside of the cubicle. This feature ensures convenient cleaning and easy maintenance. Good looks included!



Interesting facts about SVF30/S ALTUS

WC partition walls made of 30 mm thick chipboard with a 0,9 mm thick HPL cladding on both sites

- Entry model of a room-high toilet partition
- Partitions are closed from floor to ceiling
- Private area for the user
- Maximum privacy guaranteed
- More space-saving than conventional drywall construction
- Flush fitted front on the outside of the cubicle
- ABS strips in the same colour as the panels
- Wall connections are done as shadow gap
- Suitable for dry rooms
- Easy to clean and maintenance construction
- Robust and long-life construction
- Large variety of decors and colours
- Optional available are panels with motif print
- System will be produced acc. to the building site dimension

Privacy screens

- Wall-mounted privacy screens
- Made of 30 mm thick chipboard
- ABS strips and panels in the same colour
- Installed with durable aluminium holders
- Wall-mounted structures without bottom support feet are particularly hygienic, since floor cleaning can then be faster and more efficient
- Wide range of colours available
- Motif prints are optionally available
- Privacy screens will be produced acc. to the building site dimension



- Doors with flush-mounted top panel
- Wood decor provides a noble contrast and an exclusive room ambience
- Particularly easy to clean thanks to the smooth surface and the material properties

Privacy screens

- Made of enamelled safety glass (ESG-H)
- Installed with durable stainless stee or aluminium holders
- Hygienic and easy to clean
- Wall-mounted structures without bottom support feet are particularly hygienic, since floor cleaning can then be faster and more efficient
- Colour selection according to RAL colour chart
- Motif prints are optionally available
- Privacy screens will be produced acc. to the building site dimension

. .





BLACKLINE. Uncompromisingly black.

A very special design variant of the SVF30/S ALTUS cubicle type: the BLACKLINE. All BLACKLINE profiles and fittings are in elegant black to match the black tile surfaces. This combination creates a special look that gives the sanitary area an exclusive and high-quality ambience.

Accessories for type SVF30/S ALTUS BLACKLINE

All profiles and fittings in the BLACKLINE design series are in elegant black to match the black panel surfaces.



BLACKLINE aluminium one-hand door knob INSAFE with clearly visible free-occupied indicator



BLACKLINE stainless steel door handle with free-occupied locking device and emergency opening slot on the outside of the cubicle



BLACKLINE aluminium door buffer, invisible fixation Schäfer AL7015S



BLACKLINE aluminium hook Schäfer AL7011S



BLACKLINE aluminium hinge with self-closing function







Handrail for toilet partition type SVF30/S ALTUS

- Matt, natural anodised
- Very easy to clean
- Integrated Free/engaged indicator (4)
- Emergency opening located below allows the locked door to be opened from the outside (5)
- Optional available with LED
- Optional energy-saving LED strip shows the locking status clearly visible
- Very good grip, because of the body-friendly shape

Possible Variation:

- (1)
- Handrail adapted to the door length, always until the top edge of the door
- Optional available: in combination with a LED strip

(2)

- Handrail 55 x 1.150 mm
- Optional available: in combination with a LED strip

(3)

- Handrail 55 x 500 mm
- Optional available: in combination with a LED strip







Features type SVF30/S ALTUS

Door cover panels:



- Flush fitted cover panels above the door
- Invisible fixed by means of pressure spring pins

Hinges:



- Stainless steel hinge with high-performance polymer
- Treads guarantee absolute freedom from maintenance and a silence closing of the door
- Stainless steel rising hinge
- Doors with self-closing hinges are optional available




- Aluminium hinge
- Running surface made of high-performance polymer
- Optionally with or without self-closing function
- Optionally available

Floor connection:

- Floor connection with shadow gap
- Discreet construction, esthetic appearance

Variations of accessories type SVF30/S ALTUS

Hardware:



Buffer and hooks:



Stainless steel buffer Schäfer AL7015 Schäfer ES6015



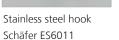
Nylon buffer* Schäfer N8015





Aluminium hook Schäfer AL7011







Nylon hook* Schäfer N8010

* All nylon finishes are available in RAL 9010 and RAL 7038

11

Colours type SVF30/S ALTUS

Panels:

3001	3004	3009
Weiß	Anthrazit	Schwarz
3001	3004	3009
Weiß	Anthrazit	Schwarz
E6/EV1	C35	

ABS-strips

Profiles:

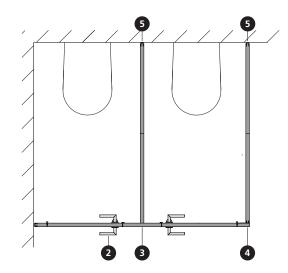
CSS Schwarz eloxiert (only for BLACKLINE)

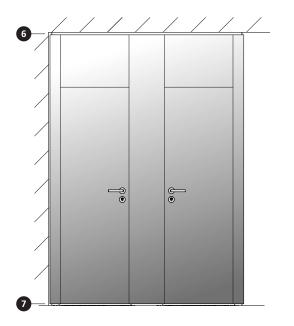
Eloxiert

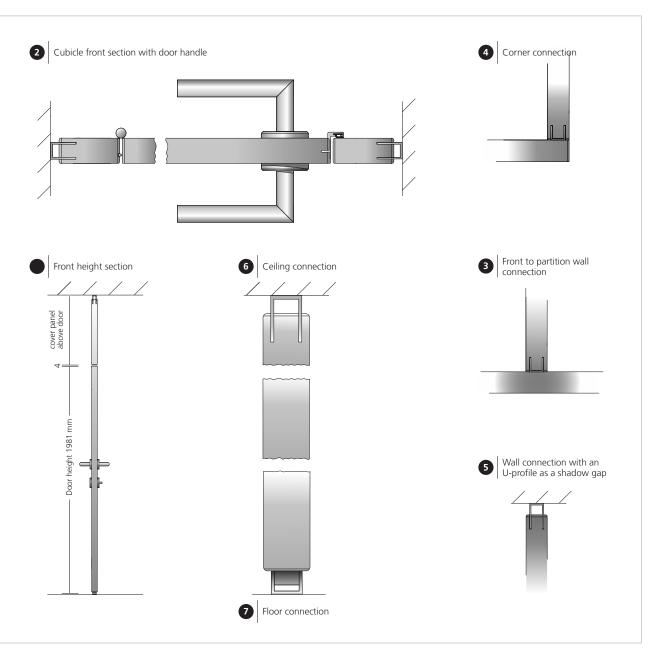
Special colours for panels, ABS-strips and profiles in all RAL colours and special accessories on request. Ask us!

There may be a difference between printed colours and real colours.

Technical design of cubicle system type SVF30/S ALTUS







We reserve the right to make technical alterations.







10/24

Schäfer Trennwandsysteme GmbH

Industriepark 37, D-56593 Horhausen, Fon: +49 (0)2687/9151-0, info@schaefer-tws.de, www.schaefer-tws.de